









GstarCAD 2025 Overview

Elevating Performance, Empowering Design

GstarCAD 2025 elevates performance to a new level with **Hardware Acceleration** and other improvements, significantly enhancing the design experience. Exciting new features include **Parametric Constraints**, **BIM Data Editing**, **and Voice Annotation**, **etc.**, which further enrich functionality. Moreover, compatibility has been expanded with the addition of **Python** support, empowering more robust customization and automation. Without further ado, let's explore these exciting updates!

Improvement Performance

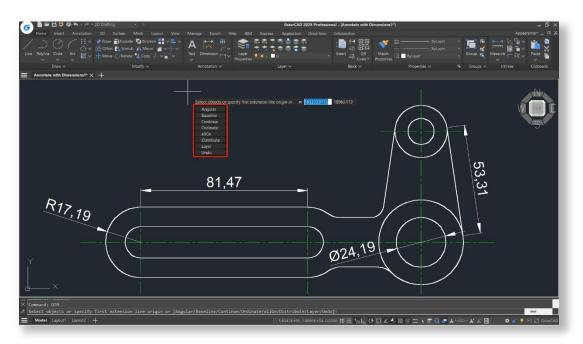
GstarCAD 2025 introduces an incremental save mechanism, boosting SAVEAS speed by over 30% and QSAVE by more than three times. File reading, display, and software initialization are optimized, improving average drawing opening speed by over 25%. TRIM and EXTEND performance on complex drawings improved by 69%, and HATCH display precision is also enhanced, eliminating excess lines in gradient and transparent hatch, ensuring a more efficient workflow.



Improvement DIM

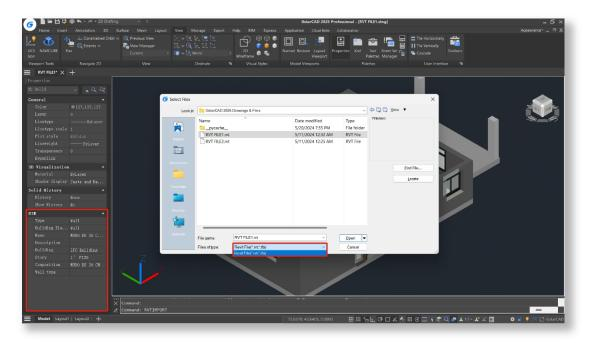
To create various types of dimensions, you no longer need to switch between different commands. Simply execute the DIM command, hover your mouse cursor over objects to see a dimension preview, click to confirm,

and place the dimension. This streamlines the annotation process and enhances efficiency.



Improvement 3D Model Import & Export

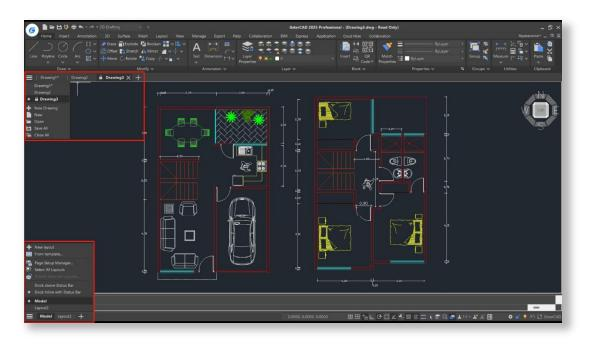
On the basis of IFC Import, you can now export IFC files and import RVT files with complete BIM data, and STEP/IGES module will be included in GstarCAD installer, you don't need to install it separately.



Improvement File & Layout Tab Bar

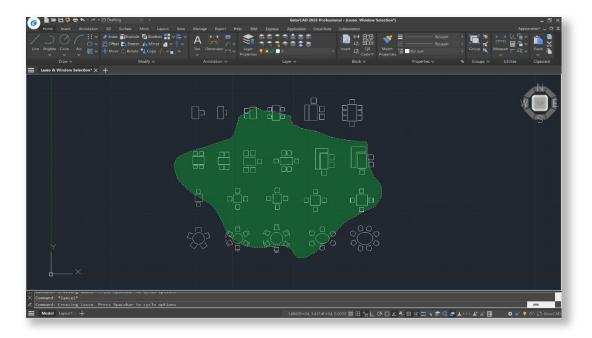
The File Tab Bar and Layout Tab Bar in GstarCAD 2025 have been updated with new appearances. Adding "New"

and "List" buttons, now you can create, open, switch drawings/layouts directly from the tab bar, making operations more convenient and efficient. Additionally, indicators for "Read Only" or "Modified" files have been added too to provide clearer status visibility.



Improvement Lasso Selection

Lasso selection allows you to create an irregularly shaped window or crossing selection set, which is beneficial when selecting objects in complex drawings. Window Selection has also been optimized by adding Fence, Window Polygon and Crossing Polygon options.



Improvement Undo

In GstarCAD 2025, continuous zooming, panning, and layer-related operations can be undone in one step, streamlining the workflow and reducing repetitive actions.

Generation 3D Surface Mesh Li	nyout View Manage Export Help BIM Exp	GstarCAD 2025 Professional - [Drawing1.dwg]	6 ×
Line Polyline Circle Ar C U V Polyline Circle	n II v II v ▲ v + v Text Dimension → v Layer Properties	Image: 1 0 Image: 1 0 Image: 1 0 Image: 1 Ima	a %
Draw ♥ Micolly ♥ Trawing1 × +	Annotation 👳	Layer v Block v Properties v % Groups v Utilities Clipboa	ira
	-		1
	G Options	×	
	Current profile: <>	Current drawing: Drawing I dwg	
	File Display Open and Save Plot and Publish User P	10P	Ē
	Windows Standard Behavior	Priority for Coordinate Data Entry	
	Dguble click editing Shortcut menus in drawing area	O Burning objectsnap	
		<u>○K</u> eyboard entry	
	Right click Customization	Keyboard entry except scripts	
	Insertion scale	Associative Dimensioning	
	Default settings when units are set to unitiess: Source content units:	🗟 👩 Make new gimensions associative	
	Milimeters ~	Undo/Redo	
	Target drawing units:	Combine zoom and pan commands	
	Milimeters ~	Combine layer property change	
	Field	Block Editor Settings	
	Display background of fields	Lineweight Settings	
김 모님에 모든 모든 김 모든 민준이는 것이 좋을까?	Eield Update Settings	Defaul Scale List	
		Help	
	General Options	Access online Help when available	
Y	Hidden Messages Settings		
	Display OLE Text Size Dialog		
		OK Cancel Apply Help	
لقمالتك البحس بغصب وغيط العكير ويصابعه			
Command: Command: OPTIONS			
Command: OP OPTIONS			- M
Model Layout1 Layout2 +		8.0003, 8.0003, 8.000 田井士 년 여 다 노 루 젊 ⓒ 코 왕송 및 콜 🛦 11 - # 세 표 🔹 🔹 이 다 6	istarCAD
			_

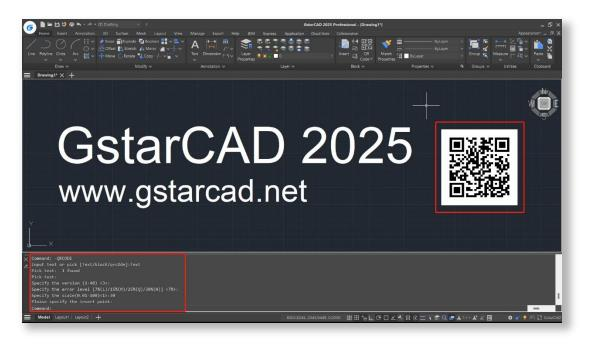
Improvement Batch Plot

The Batch Plot feature in GstarCAD 2025 has made comprehensive improvements based on user feedback to support a wider range of scenarios. There are 11 major updates, covering Specify Batch Setup, Plot Setup Options, File Setup and Processing Options, ensuring a more efficient and flexible plotting experience.

👝 🖢 🛱 🛱 🏷 🕈 🔶 🖈 🕶 2D Drafting 🛛 - 🜼	GstarCAD 2025 Professional - [Drawing1.dwg]	- 6 ×
Eie Edit View Insert Format Iools Draw Tegt Dimension Modify		
Home Insert Annotation 3D Surface Mesh Layout View Mar		Appearance" _ 🗇 X
Line Polyine Circle Arc W Arcs Copy - V	A →	
Draw 🗢 Modify 🗢	Specify both rotup Properties 🛩 🙃 Groups 🗸 U	Jtilities Clipboard
\equiv Drawing1 \times +	FilterBose: layer v 6 v Salect from drawing	
والبحيدي حبيله العبد التبص ومتقلة تصريح بحالها	The number of entities of the selected set before filter can't be less than 1 Specify trame	
	Exclusion Setting Automatically excluded if the asses is less than the specified 5 %	
	Plot Sexup, Options	W TOP E
	PicterName: OneNote (Desktop)	
	Peper Size: Envelope Monarch V Number of opies:	151
	Pict scale: O Fit to paper O Custom: 1: 100 Shade Flot: Ve displayed v	
	Plot Style: None V Plot Unevicities	
	Drewing Orienteriox O Automatic Rotate Candecape Pothalt Plotwith transparency	
	Plot offset O Center O Offset X: P Y: P OPlot Storp	
	File Setup Desire Jonational Starting 1 Divine 2	
	Prefix Name: Drawing1. Starting 1 Digit 2	
	Seve Peth: C\Users\vdministrator(Documents) Source file path V Browse.	
	Duplicate processing options: Overwrite when O Backup ouplicate Automatic number	
	Processing Options	
	Plot Crider: Z Z M M Z Z Mt M III Check and Adjust	
	Output Options: OPforto layout Ospit lins DWG Ospit lins DWG Plot	
	QK Qercel Help	
Command: _BP		
Model Layout1 Layout2 +	2186-7003.2458-7651.00000 田田吉尼 더 디 之 🕂 🗟 ⓒ 三 🏹 🕏 Q 📼 🗶 🗶 🖩	🗘 🔐 🍳 🎮 🔄 GstarCAD

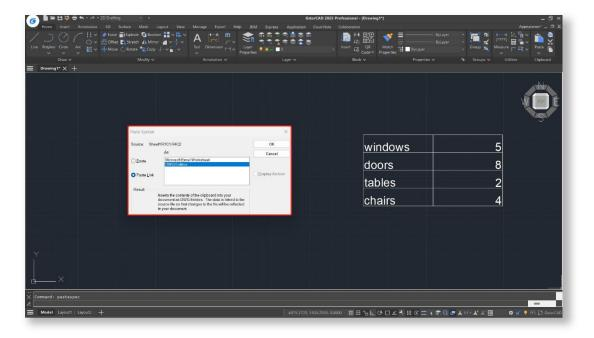
Improvement QR Code

The QRCODE command now supports command line mode -QRCODE, facilitating the creation of QR codes via scripts or programs.



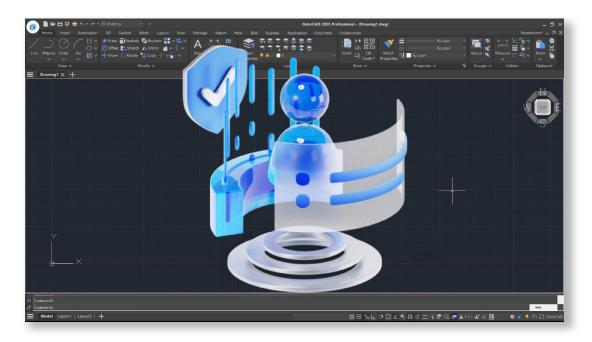
Improvement PASTESPEC

After copying data from an Excel worksheet to the clipboard, use the PASTESPEC command and select 'Paste Link' to paste the Excel data as 'DWG Entities'. After insertion, you can modify the table. Additionally, a data link will be automatically created, and you can update this link using the DATALINKUPDATE command.



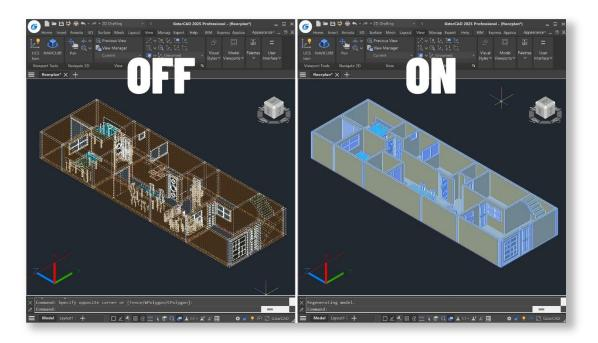
Improvement License Manager

GstarCAD 2025 introduces key updates to enhance licensing management and security, such as: subscription notifications before expiration, real-time online user number display for the GstarCAD Network License Manager, and the upgrade of the USB standalone dongle from Living Dongle to the Moway Dongle.



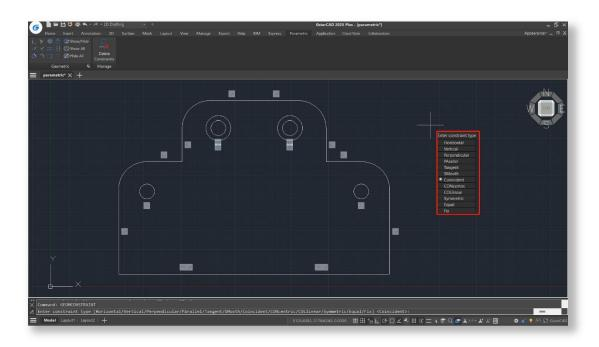
New Hardware Acceleration

GstarCAD 2025 now includes Hardware Acceleration, which uses the powerful graphics processing capabilities of the GPU to help the CPU handle tasks more efficiently. This update greatly improves the quality of graphic display and speeds up your work, enhancing the overall performance of the software.



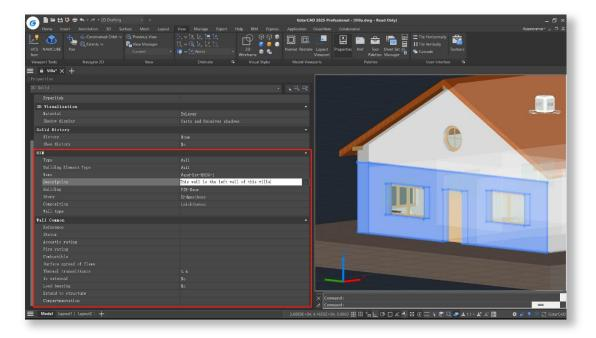
New Parametric Constraints

GstarCAD 2025 introduces Parametric Constraints, focusing exclusively on geometric constraints this year. Geometric constraints manage how objects relate to others, enabling automatic adjustments to other objects when changes are made, ensuring design precision and efficiency.



New BIM Data Editing

BIM data can now be edited directly in GstarCAD 2025, providing enhanced efficiency for your design workflow!



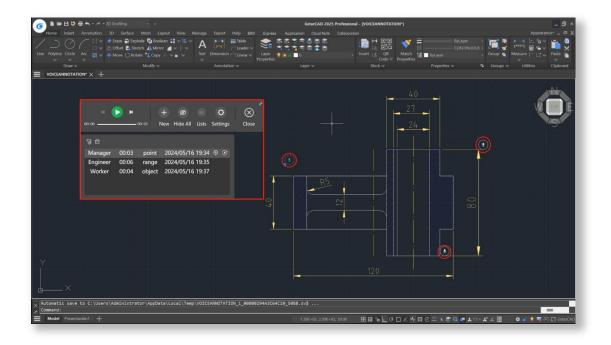
New 3D Mouse Device Adaption

The SpaceMouse and CadMouse from 3Dconnexion are now supported on GstarCAD 2025. You can manipulate 2D views and 3D perspectives using the controller's joystick, switch views and execute commands using the mouse's shortcut keys, and you can also customize the mouse button configurations within the driver software for these devices.



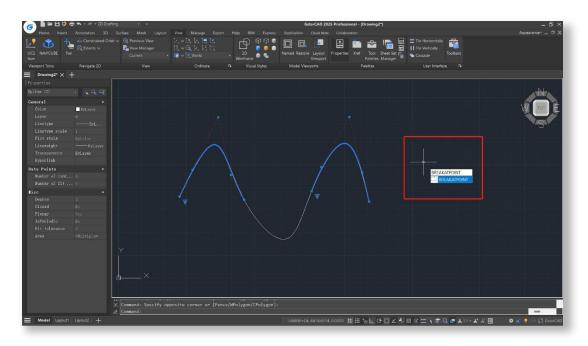
New Voice Annotation

You can now add voice annotations to drawings in GstarCAD 2025, enhancing clarity. Through the Voice Manager panel, you can easily create, record, play, and manage voice annotations.



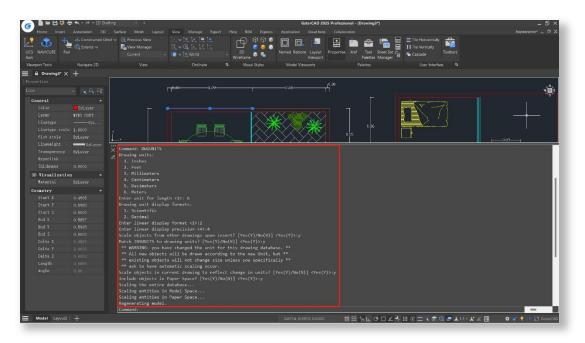
New Break at Point

BREAKATPOINT command allows you to break the selected object into two objects at a specified point, without the need to specify a second point and create a gap like the BREAK command does.



New DWGUNITS

Different projects or application scenarios may require different units. For example, architectural design might use meters, while mechanical design might use inches. In GstarCAD 2025, the newly added DWGUNITS command allows you to change the units of drawings to meet the standard size and annotation requirements of the drawing and avoid errors due to using different units.



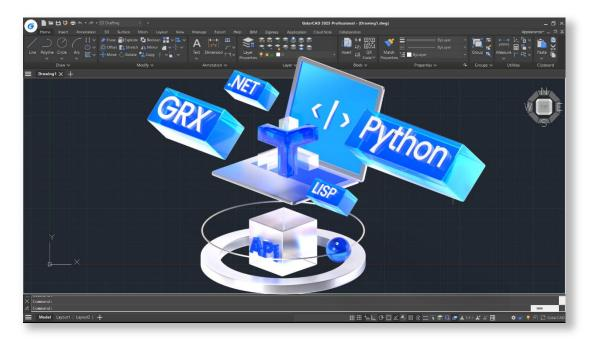
New Application Manager

Application Manager is a unified system for plugin management. Users can search, enable/disable, and view details of modular applications within the Application Manager, achieving the most suitable service configuration with minimal resource utilization.

rawing1* × lights +	Application Manager	_		_		- ×	
	Core				Passa artis		W
	Name	Version	Update Date	Size	State	Enable/Disable	Ne
	C Drawing Format Expansion	1.0.1	2024-05-28	5.6 MB	Hibernate		
	вым	1.0.1	2024-05-28	480 MB	Running		
	P Application Link	1.0.1	2024-05-28	18.9 KB	Running		
	↔ Intelligent DIM	1.0.1	2024-05-28	347 KB	Running		
	Express Tools	1.0.1	2024-04-01	9.3 MB	Running		
	S 3DNavigation	1.0.1	2024-06-06	372 KB	Running		
	GstarCAD 365 beta	1.0.1	2024-06-13	13.4 MB	Hibernate		
	🖨 mdata	1.0.1	2024-05-28	11.8 MB	Hibernate		
						≡ 8	

Innovative API

GstarCAD offers robust APIs for developers to migrate or build applications on GstarCAD. This year, in addition to the continuous improvement of integrity and compatibility of GRX, .NET and LISP interfaces, GstarCAD 2025 now supports Python, offering over 790 commonly-used python interfaces, thus empowering more robust customization and automation.





+



www.saadsolutions.com.br



+